
## Stark County's Influenza Weekly Report Week 4 (01/19/2020 – 01/25/2020)



#### **During Week 4:**

- Stark County had 20 influenza-associated hospitalization.
- Nationally, 14 influenza-associated pediatric deaths was reported.
- During week 4, the following specimens were collected nationally from public health laboratories:

Type/Subtype		Week 4	% Week 4	
Influenza A		629	55.7%	
	(H1N1)pdm09	585	96.1%	
	H3N2	24	3.9%	
	The remainder were not subtyped			
Influenza B		500	44.3%	
	Yamagata	1	0.3%	
	Victoria	357	99.7%	
	The remainder were not subtyped			



■ Influenza B %

Influenza Unk %

### So Far this Year:

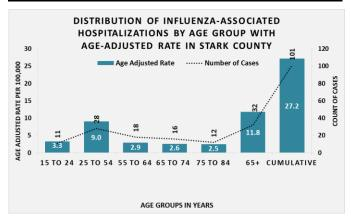
- There have been 101 influenza-associated hospitalizations in Stark County since 9/29/2019. Two additional cases were reported before Week 40 2019.
  - The median age is 54.0 years, with a range of 8 months to 90 years.
- A cumulative rate of 29.7 laboratory-confirmed influenza-associated hospitalizations per 100,000 population was reported.
- Nationally, 68 influenza-associated pediatric deaths were reported so far this year
- Up to week 4, the following specimens were collected nationally from public health laboratories:

itionally from public ficultifiaboratories.				
Type/Subtype		YTD	% YTD	
Influenza A		9738	46.0%	
	(H1N1)pdm09	8261	87.5%	
	H3N2	1175	12.5%	
	The remainder were not subtyped			
Influenza B		11445	54.0%	
	Yamagata	154	1.8%	
	Victoria	8539	98.2%	
	The remainder were not subtyped			

# Stark County Age Adjusted & Cumulative Rate of Influenza-Associated Hospitalizations per 100,000.

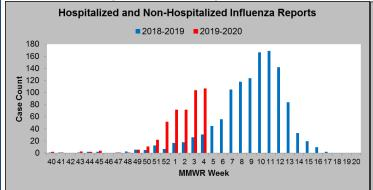
69.5%

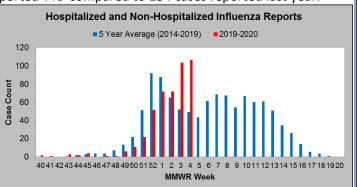
■ Influenza A %



#### **Graph 1:** Hospitalized and Non-Hospitalized Influenza Cases Reported to the Local Health Department.

♦ There were 107 cases of hospitalized and non-hospitalized influenza reported for Week 4 in Stark County, compared to 31 cases last year. Stark County increased to 463 cases reported YTD compared to 134 cases reported last year.

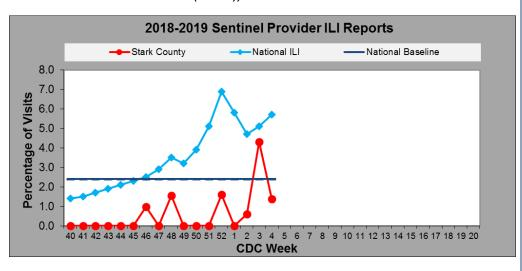




#### Graph 2: Sentinel Provider Reported Influenza Like Illness (ILI) in Stark County.

(Source: U.S. Outpatient Influenza-like Illness Surveillance Network (ILINet))

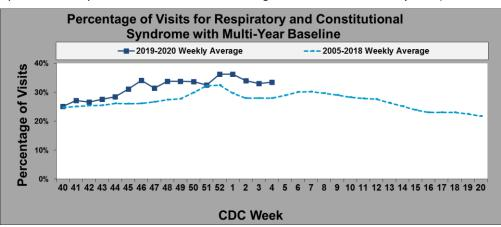
◆ During week 4, Stark County Sentinel Providers reported that 1.37% of their patient visits were due to ILI, which is a significant decrease from the previous week. The national reports show that 5.7% of patient visits are due to ILI and remained above the 2.4% baseline.



#### Graph 4: Emergency Department Visits for Respiratory and Constitutional Syndromes.

(Source: Health Monitoring Systems, EpiCenter, Hospital and Stat Care Patient Registration Surveillance System)

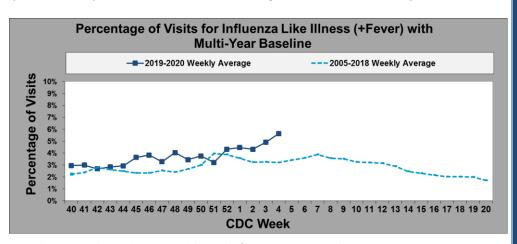
◆ ED and Stat Care visits for respiratory and constitutional syndrome slightly increased to 33.44% of ED visits, and remained above the multiyear baseline average during week 4.



#### Graph 4: Emergency Department (ED) Visits for Influenza Like Illness (+Fever).

(Source: Health Monitoring Systems, EpiCenter, Hospital and Stat Care Patient Registration Surveillance System)

◆ ED and Stat Care visits for ILI + Fever for MMWR week 4 increased to 5.63% of ED visits, and remained above the multiyear average.

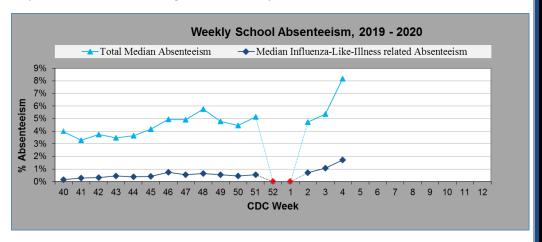


- All data presented in this weekly report are preliminary and may change as additional information is received.
- Multiyear averages included in this weekly report do not include the 2009/2010 H1N1 season.
  - If you have any questions please contact Avi Joseph at 330.493.9914 or josepha@starkhealth.org or Amanda Archer at 330.489.3327 or aarcher@cantonhealth.org

#### **Graph 5: Stark County School Absenteeism.**

(Source: Voluntary reporting by multiple school districts throughout the county)

During week 4, Stark County schools reported that ILI related absenteeism was 1.72% of all absenteeism, and the total median absenteeism was 8.17%. Twenty one schools reported.



#### Map: Weekly Geographic Influenza Activity Estimates Reported by State and Territorial Epidemiologists Syndromes.

(Source: Health Monitoring Systems, EpiCenter, hospital and stat care patient registration surveillance system)

During week 4, Ohio continued to report widespread influenza activity, along with 48 other states & Puerto Rico
 Regional activity – 1 states
 Local activity – DC
 Sporadic activity - USVI





A Weekly Influenza Surveillance Report Prepared by the Influenza Division

Weekly Influenza Activity Estimates Reported by State and Territorial Epidemiologists\*

Week Ending Jan 25, 2020 - Week 4





\*This map indicates geographic spread and does not measure the severity of influenza activity.





Canton City Public Health cantonhealth.org



Massillon City
Health Department
massillonohio.com/health



Stark County Health Department starkhealth.org

- All data presented in this weekly report are preliminary and may change as additional information is received.
- Multiyear averages included in this weekly report do not include the 2009/2010 H1N1 season.
  - If you have any questions please contact Avi Joseph at 330.493.9914 or josepha@starkhealth.org or Amanda Archer at 330.489.3327 or aarcher@cantonhealth.org